

DEPARTMENT OF LABOUR

# **Visitor Visa Application**

for a temporary stay in New Zealand



# Use the guide to help you complete the application form

Please read the Visitor Visa Guide (INZ 1018) before you complete this application form. The guide will help you decide which visa you should apply for and contains helpful information about how to complete the application form. The guide also gives detailed information about the evidence and documents you need to send.

When you have completed the form, please use the checklist at the end to make sure you have sent all the documents and information we need.

We will process your application only when we receive all the information and documents we need. If you do not send all the required information, we will return your application.

You can use this form to apply for a visa for a single applicant or for a family. A family may include a principal applicant, partner, and dependent children under 20.

### Immigration Advisers Licensing Act 2007

Under the Immigration Advisers Licensing Act 2007 it is an offence to provide immigration advice without being licensed or exempt. If your immigration adviser is not licensed when they should be, Immigration New Zealand will return your application.


For more information and to view the register of licensed advisers, go to the Immigration Advisers Authority website www.iaa.govt.nz or email info@iaa.govt.nz.

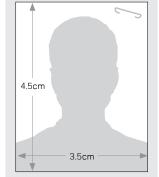
When filling in this form, please print clearly in English using CAPITAL LETTERS.

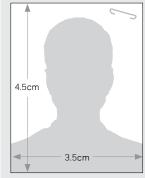
## Section A Principal applicant's personal details

#### All principal applicants must complete this section.

Attach two passport-size photographs of yourself here. The photographs must be less than six months old. Write your full name on the back of both photographs.







Preferred title Mr Mrs Mrs Ms Miss Dr other (specify)



Other name	es you are know	n by or have ever beel	n known b	ру		
For more info	rmation about this	question, see 'Completing S	Sections A,	C, and D: Personal deta	ails' in the <i>Visitor Visa Guide.</i>	
4 Your name i	in ethnic script					
7 For more info	rmation about this	question, see 'Completing S	Sections A,	C, and D: Personal deta	ails' in the <i>Visitor Visa Guide.</i>	
Gender [	Male Fema	ale A6 Date	of birth		Y	
7 Town/city of	f birth					
Country of	birth					
8 Passport de	etails					
Number						
Country					Expiry date DID	<u> </u>
<b>7</b> For more info	rmation about this	question, see 'Completing S	3ections A,	C, and D: Personal deta	ails' in the <i>Visitor Visa Guide</i> .	
9 Country of	citizenship					
.0 Other citize	enships you hold	I				
1 Partnership	o status	☐ Married/in civil u	ınion	☐ Never married☐ Engaged	l/never in civil union	☐ Partner
<b>7</b> For more info	rmation about this	question, see 'Completing S	Sections A,	C, and D: Personal deta	ails' in the <i>Visitor Visa Guide</i> .	
.2 Are you app	olying for a visa	on the basis of a part	nership?	☐Yes ☐ No		
Section B	Contact deta	oile				
		mplete this section.				
_		nd telephone number	in vour ho	ame country		
Address						
Telephone (	daytime)			Telephone (eveni	ng)	
Fax		Em	i	1		
		ial address and teleph	none num	ber (if you are alre	eady in New Zealand)	
Address						
_						
Telephone (	daytime)			Telephone (eveni	ing)	

В3	Name and address for communication about this application
	☐ Same as address at 🖽 , or ☐ Same as address at 😥 , or ☐ as below
	Family/last name Given/first name(s)
	Company name (if applicable) and address
	Telephone (daytime) Telephone (evening) Fax Email
B4	Do you authorise the person stated at B3 to act on your behalf? Yes No
B5	Have you received immigration advice on this application?
0	You can find a definition of immigration advice at www.immigration.govt.nz/advice.
	Yes Make sure that your immigration adviser completes Section 0: Immigration adviser's details.  No
В6	Would you like us to email you instructions for registering to check online how your application is progressing? $\square$ Yes $\square$ No
B7	Names and addresses of any friends, relatives, or contacts you have in New Zealand (if applicable)
	Name
	Address
	Relationship
	Name
	Address
	Relationship
B8	List all periods of employment, including self-employment

Date from (DD/MM/YY)	Date to (DD/MM/YY)	Name of employer	Location	Type of work/occupation/job title
/ /	/ /			
/ /	/ /			
/ /	/ /			
/ /	/ /			
/ /	/ /			
/ /	/ /			
/ /	/ /			
/ /	/ /			
/ /	/ /			
/ /	/ /			
/ /	/ /			

# Section C Partner's personal details

All principal applicants who have ticked 'Married/in civil union', 'Partner' or 'Engaged' at A11 must complete this section with their partner's personal details, whether or not the partner is included in this application. Attach two photographs of your partner only if they are included in this application.

If applicable, attach two passport-size photographs of your partner here. The photographs must be less than six months old.

Is your partner included in this application?  $\square$  Yes  $\square$  No

4.5cm 4.5cm Write your partner's full name on the back of both photographs. Partner's name as shown in passport Family/last name Given/first name(s) Partner's preferred title Mr Mrs Ms Miss Dr other (specify) Other names your partner is known by or has ever been known by For more information about this question, see 'Completing Sections A, C, and D: Personal details' in the Visitor Visa Guide. Partner's name in ethnic script For more information about this question, see 'Completing Sections A, C, and D: Personal details' in the Visitor Visa Guide. C6 Partner's date of birth Partner's gender Male Female Partner's town/city of birth Partner's country of birth Partner's passport details Number Country Expiry date  $| D_{I} D_{I} M_{I} M_$ For more information about this question, see 'Completing Sections A, C, and D: Personal details' in the Visitor Visa Guide. Partner's country of citizenship Other citizenships your partner holds

# Section D Dependent children's personal details You must complete this section with the details of each dependent child included in this application. Dependent child one Attach two recent passport-size photographs of the child here. The photographs must be less than six months old. 4.5cm 4.5cm Write the child's full name on the back of both photographs. Child's name as shown in passport Family/last name 3.5cm Given/first name(s) Child's date of birth Child's gender Male Female Child's country of birth Child's passport details Number Expiry date | DIDIIMIMITY | YIYIY Country For more information about this question, see 'Completing Sections A, C, and D: Personal details' in the Visitor Visa Guide. Child's country of citizenship Other citizenships child holds Dependent child two Attach two recent passport-size photographs of the child here. The photograph must be less than six months old. Write the child's full name on the back of both photographs. Child's name as shown in passport Family/last name 4.5cm 4.5cm Given/first name(s) 3.5cm 3.5cm D10 Child's date of birth DIDIMINITY OF birth D12 Child's passport details Number Country Expiry date | D | D | M | M | | Y | Y | Y | Y

D13	Child's country of citizenship			
D14	Other citizenships child holds			
Dep	endent child three			
Atta The	ach <b>two</b> recent passport-size photographs of the child here. photographs must be less than six months old. Write the d's full name on the back of both photographs.  Child's name as shown in passport  Family/last name	4.5cm		4.5cm
	Given/first name(s)	3.5cm	<b>—</b>	3.5cm
D16	Child's gender Male Female			
D17	Child's date of birth DIDIMINITY Y D18 Child's count	ry of birth		
D19	Child's passport details			
	Number			
	Country		Expiry da	te DIDJEMIMJEYIYIYIY
D20	Child's country of citizenship			
D 94				ı
D21	Other citizenships child holds			
	endent child four			
Depo Atta The child	endent child four  ach two recent passport-size photographs of the child here. photographs must be less than six months old. Write the I's full name on the back of both photographs.			
<b>Depo</b> Atta	endent child four  ach two recent passport-size photographs of the child here. photographs must be less than six months old. Write the	4.5cm		4.5cm
Depo Atta The child	endent child four  ach two recent passport-size photographs of the child here. photographs must be less than six months old. Write the d's full name on the back of both photographs.  Child's name as shown in passport	4.5cm 3.5cm		4.5cm 3.5cm
Depo Atta The child	endent child four  ach two recent passport-size photographs of the child here. photographs must be less than six months old. Write the d's full name on the back of both photographs.  Child's name as shown in passport  Family/last name			
Depo Atta The child	endent child four  ach two recent passport-size photographs of the child here. photographs must be less than six months old. Write the I's full name on the back of both photographs.  Child's name as shown in passport  Family/last name  Given/first name(s)	3.5cm -		
Depo Atta The child D22	endent child four  ach two recent passport-size photographs of the child here. photographs must be less than six months old. Write the I's full name on the back of both photographs.  Child's name as shown in passport  Family/last name  Given/first name(s)  Child's gender Male Female	3.5cm -		
Depo Atta The child D22	endent child four  ach two recent passport-size photographs of the child here, photographs must be less than six months old. Write the d's full name on the back of both photographs.  Child's name as shown in passport  Family/last name  Given/first name(s)  Child's gender  Male  Female  Child's date of birth  DIDIMINITY Y Y Y Y Y Y Y Y Y Y Y Y Y Y Y Y Y Y	3.5cm -		
Depo Atta The child D22	endent child four  ach two recent passport-size photographs of the child here. photographs must be less than six months old. Write the d's full name on the back of both photographs.  Child's name as shown in passport  Family/last name  Given/first name(s)  Child's gender Male Female  Child's date of birth Female  Child's passport details	3.5cm -	Expiry dat	3.5cm
Depo Atta The child D22	endent child four  ach two recent passport-size photographs of the child here. photographs must be less than six months old. Write the d's full name on the back of both photographs.  Child's name as shown in passport  Family/last name  Given/first name(s)  Child's gender Male Female  Child's date of birth Female  Child's passport details  Number	3.5cm -	Expiry dat	3.5cm
Depo Atta The child D22 D23 D24	endent child four  ach two recent passport-size photographs of the child here. photographs must be less than six months old. Write the d's full name on the back of both photographs.  Child's name as shown in passport  Family/last name  Given/first name(s)  Child's gender	3.5cm -	Expiry dat	3.5cm

Section E Health		
All principal applicants must complete this section.		
for more information about this question, see 'Completing Section	n E: Health' in the <i>Visitor Visa Guide</i> .	
Do you or any person included in this application have	pulmonary tuberculosis (TB)? Yes P	rovide details
Do you or any person included in this application have	any medical condition that requires, or m	nay require, one of the
following during your stay in New Zealand?  • Renal dialysis	acilities for the aged or for people with	physical, sensory,
If you have answered <b>Yes</b> to any of the questions in <b>E</b>	, please provide details.	
Are you or any person included in this application prediction prediction have answered Yes, please provide details (who		ive birth).
Medical certificates you must provide		
Do you intend to visit New Zealand for less than six malready spent here.	onths? If you are in New Zealand, this inc	cludes time you have
Yes You do not need to provide any medical certificates. Go to	E10 No Go to E6	
Have you or any person included in this application su by a medical practitioner within the last 24 months w		
Yes Provide details No Go to [7]		
Full name	Type of application	Date application was lodged (DD/MM/YY)
1.		/ /
2.		/ /
3.		/ /
4,		/ /
5.		/ /

If everyone included in the application has submitted medical certificates in the last 24 months you do not need to provide further medical certificates now. We will tell you if we need any further medical information. Go to

If not everyone included in the application has submitted medical certificates that were completed and dated by a medical practitioner within the last 24 months, they may have to provide certificates now. Go to  $\boxed{\text{E7}}$ 

<b>E7</b>	How long do you intend to stay in	New Zealand? If you are in New Zeala	and, this includes time you have already spent here.
	☐ More than six months but not	t more than 12 months. Go to 🖼	
	☐ More than 12 months. You mu	st provide a Medical and Chest X-r	ay Certificate (INZ 1007). Go to 📶
E8	See the list 'Countries, areas, ar of the <i>Visitor Visa Guide</i> . Please		of tuberculosis' in 'Completing Section E: Health'
	☐ Everyone included in this appl	ication is from a place that <b>is</b> on th	ne list. <i>Go to</i> 📴
	One or more people included	n this application are from a place	that <b>is not</b> on the list. Provide details below.
			ry (INZ 1096) for each of these people with your not everyone is included, go to 😉 and complete it for the
E9	Please tick <b>one</b> of the options be	elow.	
	• • • • • • • • • • • • • • • • • • • •	ation has spent three months or m o provide any medical certificates a	ore in the past five years in a place that is <b>not</b> at this stage. <i>Go to</i>
	One or more people included that is <b>not</b> on the list. <i>Provide</i> of		months or more in the past five years in a place
	You must provide a completed $X$ application. $Go to$	-Ray Certificate for Temporary Ent	ry (INZ 1096) for each of these people with your
E10	Please tick below to show the ev	vidence you are providing.	
	☐ I do not have to provide any m	nedical certificates at this stage.	
	☐ I attach a X-ray Certificate fo	or Temporary Entry (INZ 1096) for:	
	Principal applicant	Partner	Dependent child one
	Dependent child two	Dependent child three	Dependent child four
	☐ I attach Medical and Chest X-	ray Certificates (INZ 1007) for:	
	Principal applicant	Partner	Dependent child one
	Dependent child two	$\square$ Dependent child three	Dependent child four
	Note that children under the age of 11 ve	ars and pregnant women are not required to	o have an X-ray unless a special report is peeded

Section F Visa type	
II principal applicants must complete	e this section.
Please tick <b>one</b> of the boxes belo	ow to show the type of visa(s) you are applying for, and provide the details required
<b>f</b> For more information, see 'Completing S	ection F: Visa type' in the Visitor Visa Guide.
Applying for a visitor visa while	e outside New Zealand. Provide details. Go to F2
Date you will arrive in New Zea	aland DIDIMIMILYIYIY
Date you will finally depart Ne	w Zealand DIDIMIMICALA A
Applying for a visitor visa while	e inside New Zealand. <i>Provide details. Go to</i> F2
Date you arrived in New Zealar	nd DIDIEWIMIETIA
Date you want your visitor visa	a to be valid to DIDIMIMITY Y Y Y
Date you will finally depart Nev	w Zealand DIDIMIMICYIYIYIY
Applying for a limited visa while	e outside New Zealand. Provide details. Go to F3
Date you will enter New Zealar	nd DIDIMIMICALATA
Date you will finally depart Nev	w Zealand DIDJMIMJLYIYIYIY
Applying for a further limited v	visa while inside New Zealand. Provide details. Go to F3
Date you arrived in New Zealar	nd on a limited visa DIDIMIMICALATION
Date you will finally depart Nev	w Zealand DIDIMIMICALATION
2 Only answer this question if you a	are applying for a visitor visa.
What is the purpose of your visit	to New Zealand?
1	
Go to Section G: Character	
	are applying for a limited visa or a further limited visa.
What is your 'express purpose' for reasons why you require a further	or visiting New Zealand? If you are applying for a further limited visa, also list the er limited visa.
	rts/started   DIDI[MIM][YIYIY] De completed   DIDI[MIM][YIYIY]
bace your express purpose will t	Je completed [D]D]MMM][T]T]T
Section G Character	
	tion Note: Sugar andication is dealined for about the management in
	tion. Note: if your application is declined for character reasons, Immigration your passport indicating that you applied for a visa for New Zealand.
For more information about the question	ns in this section, see 'Completing Section G: Character' in the Visitor Visa Guide.
1 Have you or any other person inc	luded in this application been:
• convicted	Yes No
• charged	Yes No
<ul> <li>under investigation</li> </ul>	☐ Yes ☐ No
for any offence(s) against the law	w in any country?

,		ici pci sci		in this application been		
• excluded	d (refused	d entrv) fr	rom [	Yes No		
<ul> <li>refused</li> </ul>	=	2 01101 7711		]Yes □No		
• removed	-	rted from		Yes No		
any count	· ·					
If you have			any of the	questions in 👊 and 😥	, please provide details	below. Continue on a separ
l		ecooury.				
-1:II	٠ -ا -ا:: -		- 11 -			
ction H	Additio	onal deta	alls			
plete this :	section fo	or everyo	ne include	d in the application age	ed 17 years or over.	
		,		11 0	•	
					national identity numbe	r, or other unique identifie
		you by an	y governme	ent?		
Yes Prov	vide details		No			
			Name of a	pplicant	Nationa	al identity number/Unique identific
1.						
2.						
3.						
4.						
4.						
4. 5.						
<ul><li>4.</li><li>5.</li><li>6.</li></ul>	or any oth	ner persor	n included i	in this application comp	oleted military service ir	n any country?
4. 5. 6. Have you c	vide informa	tion about y	our/their mili	tary service including the dat	tes of your/their military servi	
4. 5. 6. Have you c	vide informa	tion about y	our/their mili		tes of your/their military servi	
4. 5. 6. Have you c	vide informa	tion about y	our/their mili	tary service including the dat	tes of your/their military servi	
4. 5. 6.  Have you of the second rank, No	vide informa the unit or	tion about y units that y	our/their mili ou/they serve	tary service including the dated in, and your/their role with	ces of your/their military servi in each unit.	ice, your/their position
4. 5. 6.  Have you of and rank,	vide informa the unit or 'rom	tion about y	our/their mili ou/they serve	tary service including the dat	tes of your/their military servi	
4. 5. 6.  Have you of and rank, No	vide informa the unit or 'rom	tion about y units that yo Date	our/their mili ou/they serve	tary service including the dated in, and your/their role with	ces of your/their military servi in each unit.	ice, your/their position
4. 5. 6.  Have you of and rank, No	vide informa the unit or 'rom	tion about y units that yo Date	our/their mili ou/they serve	tary service including the dated in, and your/their role with	ces of your/their military servi in each unit.	ice, your/their position
4. 5. 6.  Have you of and rank, No	vide informa the unit or 'rom	tion about y units that yo Date	our/their mili ou/they serve	tary service including the dated in, and your/their role with	ces of your/their military servi in each unit.	ice, your/their position
4. 5. 6.  Have you of and rank, No	vide informa the unit or 'rom	tion about y units that yo Date	our/their mili ou/they serve	tary service including the dated in, and your/their role with	ces of your/their military servi in each unit.	ice, your/their position
4. 5. 6.  Have you of and rank, No	vide informa the unit or 'rom	tion about y units that yo Date	our/their mili ou/they serve	tary service including the dated in, and your/their role with	ces of your/their military servi in each unit.	ice, your/their position
4. 5. 6.  Have you of and rank, No	vide informa the unit or 'rom	tion about y units that yo Date	our/their mili ou/they serve	tary service including the dated in, and your/their role with	ces of your/their military servi in each unit.	ice, your/their position
4. 5. 6.  Have you of and rank, No	vide informa the unit or 'rom	tion about y units that yo Date	our/their mili ou/they serve	tary service including the dated in, and your/their role with	ces of your/their military servi in each unit.	ice, your/their position
4. 5. 6.  Have you of and rank, No  Date f (DD/MN)	ride informa the unit or	Date (DD/MI	to which is which is to which is which is which is which is to which is to which is which	itary service including the dated in, and your/their role with	ces of your/their military servi in each unit.	ice, your/their position
4. 5. 6.  Have you of and rank, No  Date f (DD/MN)	ride informa the unit or	Date (DD/MI	to which is which is to which is which is which is which is to which is to which is which	tary service including the dated in, and your/their role with	ces of your/their military servi in each unit.	ice, your/their position
4. 5. 6.  Have you of and rank, No  Date f (DD/MN)	ride informa the unit or	Date (DD/MI	to which is which is to which is which is which is which is to which is to which is which	itary service including the dated in, and your/their role with	ces of your/their military servi in each unit.	ice, your/their position
4. 5. 6.  Have you of and rank, No  Date f (DD/MN) // // // List any m	ride informa the unit or  From M/YY) / / / / / illitary ide	Date (DD/MI	e to M/YY) / / / / / / / / / / / / / / / / / /	tary service including the dated in, and your/their role with  Rank  Chey were given.	tes of your/their military serving each unit.  Unit name or number	Role
4. 5. 6.  Have you of and rank, No  Date f (DD/MN) // // // List any m  Are you or	ride informa the unit or  from M/YY) / / / / / illitary ide	Date (DD/MI	e to M/YY) / / / / / / / / / / / / / / / / / /	itary service including the dated in, and your/their role with  Rank  Chey were given.	tes of your/their military serving each unit.  Unit name or number  y subject to military serving	ce obligations in any countr
4. 5. 6.  Have you of and rank, No  Date f (DD/MN) // // // List any m	ride informa the unit or  from M/YY) / / / / / illitary ide	Date (DD/MI	e to M/YY) / / / / / / / / / / / / / / / / / /	itary service including the dated in, and your/their role with  Rank  Chey were given.	tes of your/their military serving each unit.  Unit name or number	Role Ce obligations in any countr

Yes Describe how you/they were involved	l No
I	
Have you or any other person include used or promoted violence to further	d in this application been associated with any group or organisation that has their aims?
Yes Describe how you/they were involved	□No
Have you or any other person include against humanity, and/or human right	ed in this application ever committed or been involved in war crimes, crimes ts abuses?
Yes Describe how you/they were involved	□No
ction I Financial support whi	ile you are in New Zealand
	ent and grandparent multiple entry visitor visa instructions must complete 🖪
cipal applicants applying under the part ther applicants must complete [12] and	
ther applicants must complete 2 and	
ther applicants must complete 12 and For more information about the questions in the Visitor Visa Guide.	this section, see 'Completing Section I: Financial support while you are in New Zealand' in the rm for Temporary Entry (INZ 1025) guaranteeing my sponsor will cover the c
For more information about the questions in the Visitor Visa Guide.  I have attached a Sponsorship For of accommodation, maintenance, to	this section, see 'Completing Section I: Financial support while you are in New Zealand' in the rm for Temporary Entry (INZ 1025) guaranteeing my sponsor will cover the c
For more information about the questions in the Visitor Visa Guide.  I have attached a Sponsorship Form of accommodation, maintenance, the I have attached evidence of my farms.	this section, see 'Completing Section I: Financial support while you are in New Zealand' in the rm for Temporary Entry (INZ 1025) guaranteeing my sponsor will cover the crepatriation and health care.
For more information about the questions in the Visitor Visa Guide.  I have attached a Sponsorship For of accommodation, maintenance, the I have attached evidence of my far Please tick one of the options below	this section, see 'Completing Section I: Financial support while you are in New Zealand' in the rm for Temporary Entry (INZ 1025) guaranteeing my sponsor will cover the crepatriation and health care.  mily relationship to my sponsor. Go to Section N: Declaration by applicant.
For more information about the questions in the Visitor Visa Guide.  I have attached a Sponsorship Form of accommodation, maintenance, the I have attached evidence of my farth Please tick one of the options below I have attached copies (not originative application.  I have attached copies (not originative application).	this section, see 'Completing Section I: Financial support while you are in New Zealand' in the rm for Temporary Entry (INZ 1025) guaranteeing my sponsor will cover the crepatriation and health care.  mily relationship to my sponsor. Go to Section N: Declaration by applicant.  to show what evidence you are providing of financial support in New Zealan

<b>I3</b>	Please tick <b>one</b> of the options below to show how you will travel out of New Zealand.
	I have attached copies (not originals) of valid tickets to a country which I have the right to enter.
	I have attached evidence of sufficient funds in New Zealand to purchase a ticket to a country which I have the right of entry.
	I have attached a completed <i>Sponsorship Form for Temporary Entry (INZ 1025)</i> guaranteeing my repatriation from New Zealand.
lote t	that any non-refundable travel arrangements are made at your own risk.
Sec	tion J Partners of New Zealand citizens, and partners of residence class, work or student visa holders
isa h	lete this section if your partner is a New Zealand citizen, residence class visa holder, student visa holder, or wor older, and you are applying for a visa on the basis of that partnership. Otherwise, go to Section K: Application fo for the purpose of a culturally arranged marriage.
	For more information about the questions in this section, see 'Completing Section J: Partners of New Zealand citizens, and partners of residence class, work, or student visa holders' in the <i>Visitor Visa Guide</i> .
<b>J1</b> /	Are you and your partner living in a genuine and stable partnership?
 [ 	Yes No. If you have answered <b>No</b> , please explain why.
L	
_	
<b>J2</b> ⊦	How long have you and your partner been together in this partnership?
J3 V	Will your partner be in New Zealand for the same period of time that you are here?
 [ 	Yes No. If you have answered <b>No</b> , please explain why.
L	
_	
J4 [	Do you meet the minimum requirements for the recognition of a partnership?
	f your partner is a New Zealand citizen or residence class visa holder, do you intend to apply for residence under mmigration New Zealand's Partnership Instructions?
	Yes Go to J6 No Go to J7 Not applicable Go to J7
J6 \	Will your partner be eligible to support your application for residence?
 [ 	Yes No. If you have answered <b>No</b> , please explain why.
L	
-	
_	

)ocu	iments about your partner you must provide
<b>J7</b> F	Please tick the boxes to confirm that you have attached the evidence we require.
	I have attached a completed Form for Partners Supporting Partnership-Based Temporary Entry Applications (INZ 1146).
	I have attached evidence of my partner's immigration status.
	I have attached evidence that I am living together with my partner in a genuine and stable partnership.
Sec	tion K Application for a visa for the purpose of a culturally arranged marriage
-	lete this section if you are applying for a visa for the purpose of a culturally arranged marriage. Otherwise, go to on L: Dependent children of Essential Skills work visa holders.
	Are you coming to New Zealand to enter a marriage in accordance with an identified cultural tradition?
S	Has another person (not you or the person you are marrying) arranged the marriage? This includes the initial selection of you and the person you are marrying.  Yes  No
_	Do you intend to marry within three months of your arrival in New Zealand?
<b>&lt;4</b>	Do you intend to apply for residence under Immigration New Zealand's Partnership Instructions?
	Yes No. If you have answered <b>No</b> , please explain why.
_	
	Will your intended spouse be eligible to support your application for residence?
	Yes No. If you have answered <b>No</b> , please explain why.
_	
_	
<b>(6</b>	Do you agree to leave New Zealand if the marriage does not take place within three months of your arrival in New Zealand?
	Yes No

Documents about your marriage you r	must provide				
You must provide all of the evidence bel evidence we require.	ow. Please tick the boxes to confir	m that you have attached all of the			
☐ I have attached evidence that the person I intend to marry is a New Zealand citizen or residence class visa holder.					
I have attached a completed Form the Applications (INZ 1146)	for Partners Supporting Partners	ship-Based Temporary Entry			
☐ I have attached evidence that there	is no legal impediment to the inten	ded marriage.			
☐ I have attached evidence that the int person who arranged the marriage.	cended marriage follows an identifi	ed cultural tradition, eg letters from the			
Section L Dependent children of E	Essential Skills work visa holo	ders			
Complete these questions if you are the dep to complete this section, go to Section M: G  Provide the following information for you	uardians of students.	work visa holder(s). If you do not have			
Name of parent(s) as shown in passport	Date of birth of parent(s)	INZ client number for parent(s) (if known)			
	h salaries or wages can be counted towards	t the minimum income threshold? Note: If the minimum income threshold. The minimum income sa holders' in the Visitor Visa Guide			
Have you provided evidence of the salar certified copies of a job offer with salary or wages  Yes No					
Section M Guardians of students					
Complete this section if you are applying for guardian to accompany them in New Zealand					
M1	ne legal guardian of the student th	at I am accompanying.			

# Section N Declaration by applicant

### All of the people included in this application must complete this section.

I have provided true and correct answers to the questions in this form.

I will inform Immigration New Zealand of any relevant fact or change of circumstances that may (i) affect the decision on my application for a visa, or (ii) affect the decision to grant entry permission based on the visa for which I am applying.

I agree to leave New Zealand before my visa expires. If I remain in New Zealand after my visa has expired, I may be deported by Immigration New Zealand.

I agree that if I am not entitled to free health care in New Zealand, I will pay for any health care or medical assistance I may require in New Zealand.

I understand that if I have received immigration advice from an immigration adviser and if that immigration adviser is not licensed under the Immigration Advisers Licensing Act 2007 when they should be, Immigration New Zealand will return my application.

I authorise Immigration New Zealand to provide information about my health and my immigration status to any health service agency. I authorise any health service agency to provide information about my health to Immigration New Zealand.

I authorise Immigration New Zealand to make any necessary enquiries about information on this form so that they can:

- make a decision on this application
- · answer enquiries about my immigration status once my application has been decided.

I authorise any agency that holds information (including personal information) related to those matters to disclose that information to Immigration New Zealand.

If I am granted a visa with the condition that I accompany a student, I agree to live with that student. I understand that both the student and I may be liable for deportation if I do not meet this condition.

If I am granted a limited visa, I agree that I will leave New Zealand on or before the expiry date of that visa. If I do not leave New Zealand, I may be immediately deported from New Zealand without the right of appeal.

Signature of principal applicant	Date	
Signature of partner	Date	
Signature of dependent child	Date	
Signature of dependent child	Date	
Signature of dependent child	Date	
Signature of dependent child	Date	

Note that a parent or guardian may sign on behalf of a child under 18 years.

# Section O Immigration adviser's details

This section must be completed by the applicant's immigration adviser. If the applicant does not have an immigration adviser, this section does not have to be completed.

01	lick the <b>one</b> option that applies to you.
	🔲 I am a licensed immigration adviser under the New Zealand Immigration Advisers Licensing Act 2007. <i>Go to</i> 🔯
	🗌 I am exempt from licensing under the New Zealand Immigration Advisers Licensing Act 2007. <i>Go to</i> 🔞
	If you are unlicensed when you should be licensed under the Immigration Advisers Licensing Act 2007, Immigration New Zealand will return your client's application. It is an offence to provide immigration advice without holding a licence, unless you are exempt.
02	Licensed advisers. Provide your licence details.
	Licence type
	full provisional limited. List conditions specified in the register.
	Licence number 2 0 Go to Section P: Declaration by person assisting the applicant.
03	Exempt from licensing. Tick one box below to show why you are exempt from licensing.
	$\square$ I provided immigration advice in an informal or family context only, and I did not provide the advice systematically or for a fee.
	I am a New Zealand member of Parliament or member of their staff and I provided immigration advice as part of my employment agreement.
	I am a foreign diplomat or consular staff.
	☐ I am an employee of the New Zealand public service and I provided immigration advice within the scope of my employment agreement.
	I am a lawyer and I hold a current practising certificate as a barrister or as a barrister and solicitor of the High Court of New Zealand.
	I am employed by, or I am working as a volunteer for, a New Zealand community law centre where at least one lawyer is on the employing body of the community law centre or is employed by or working as a volunteer for the community law centre in a supervisory capacity.
	$\square$ I am employed by, or I am working as a volunteer for, a New Zealand citizens advice bureau.
	Go to Section P: Declaration by person assisting the applicant.

# Section P Declaration by person assisting the applicant

application. It is an offence to provide immigration advice without holding a licence.

Section 0: Immigration adviser's details are correct.

Signature of person assisting

This section must be completed and signed by the applicant's immigration adviser, or by any person who has assisted the applicant by providing immigration advice, explaining, translating, or recording information on the form for the applicant. If the applicant does not have an immigration adviser, and no one helped the applicant to fill in this form, this section does not have to be completed.

If you are unlicensed when you should be licensed under the Immigration Advisers Licensing Act 2007, Immigration New Zealand will return your client's

For more information, go to the Immigration Advisers Authority website www.iaa.govt.nz, or email info@iaa.govt.nz or write to them at PO Box 6222, Wellesley Street, Auckland 1141, New Zealand. Name and address of person assisting applicant. 

Same as address given at 3, or Given/first name(s) Family/last name Company name (if applicable) and address Telephone (evening) Telephone (daytime) Email Fax I understand that after the applicant has signed this form it is an offence to change or add further information, change any documents attached to the form, or attach any further documents to the form. I note that the maximum penalty for this offence is a fine of up to NZ\$100,000 and/or a term of imprisonment of up to seven years. However, if changes are needed, the person making the changes must state on the form what information or documents have been changed and give reasons for the changes. I certify that the applicant asked me to help them complete this form and any additional forms. I certify that the applicant agreed that the information provided was correct before signing the declaration. ☐ I have **assisted** the applicant as an interpreter/translator ☐ I have **assisted** the applicant with recording information on the form I have **assisted** the applicant in another way. Specify

☐ I have **provided immigration advice** (as defined in the Immigration Advisers Licensing Act 2007) and my details in

Date DIMINITY Y

Ap	plication checklist		OFFICE USE ONLY	Additional information and documents you may need to supply			
OFFICE USE	Information and documents you must supply	Check	UNE	Character			
ONLY				I have provided evidence about my character.			
Ш	I have completed the application form.			I do not have to provide this evidence.			
	Each person included in the application has signed the form.			Guardians of students only			
	I have provided the application fee.			I have provided evidence that I am the legal guardian of the student that I am accompanying.			
	I have attached passports or travel documents (the original documents) for each person		P	artners of New Zealand citizens/residence class, work or stude visa holders only	nt		
	included in the application.  I have attached two recent passport-size			I have provided all of the evidence listed in Section J.			
	photographs of each person included in the application.			Applicants for visa for the purpose of a culturally arranged marriage only			
Fir	nancial support — Principal applicant applying under the parent grandparent multiple entry visitor visa instructions only.	and		I have provided all of the evidence listed in Section K.			
	I have attached a completed Sponsorship Form			Dependent children of Essential Skills work visa holder			
	for Temporary Entry (INZ 1025).  Financial support — All other principal applicants. ase tick one of the options below to show what evidence you a viding of financial support in New Zealand	ire		I have provided evidence that my parent(s) meets the minimum income threshold as listed in Section L.			
	I have attached copies (not originals) of			Immigration adviser's details	,		
	evidence that I have NZ\$1000 per month for each person included in this application.			I have received immigration advice on this application.			
	I have attached copies of evidence that I have NZ\$400 per month for each person included in			I have not received immigration advice on this application.			
	this application for maintenance, and a completed Sponsorship Form for Temporary Entry (INZ 1025) guaranteeing accommodation.			turning your documents ase tick one of the following options			
	I have attached a completed Sponsorship Form for Temporary Entry (INZ 1025).		l wi	sh to collect my documents when ready.  option is not available to applicants in the Auckland region.)			
Р	lease tick one of the options below to show how you will travel o of New Zealand.	out	-	ase return all documents to me by secure post			
	I have attached copies of valid ticket(s) to a country which I have the right to enter.		at 1	the address given at B3.			
	I have attached evidence of sufficient funds in New Zealand to purchase a ticket to a country to which I have the right of entry.			funds for payments made in New Zealand o not usually issue refunds for unsuccessful			
	I have attached a completed Sponsorship Form for Temporary Entry (INZ 1025).		we c	cations. However, if you become eligible for a refun an either issue a cheque, which will take approxima			
	Health	]		ays to process, or pay the refund directly into a Zealand bank account. To nominate a bank account	t if		
	I have provided evidence about my health.			do become eligible for a refund, complete bank deta			
	I do not have to provide this evidence.			w. If you do not have a New Zealand bank account y nominate another person's New Zealand bank acco			
			Bank i	name (eg Westpac) and branch			
			Bank a	account holder name			
			Bank	account number			
			Signa	ture of applicant or adviser			

If you do not complete this section your application will not be affected.

# About the information you provide

### Deciding whether you are eligible for a visa

Immigration New Zealand collects the information about you on this form to decide whether you are eligible for a visitor visa or a limited visa . We may also use the information to contact you for research purposes or to advise you on immigration matters.

The address of Immigration New Zealand is PO Box 3705, Wellington, New Zealand. This is not where your application should be sent.

Collecting the information is authorised by the Immigration Act 2009 and the Immigration Regulations made under that Act. You do not have to provide the information, but if you do not we are likely to decline your application.

### Deciding whether you are eligible to board a flight to New Zealand

The information we collect may also be used to determine whether you are allowed to board a flight to New Zealand. We will not share your personal information with airline check-in agents; however, we will send a boarding message to the airline check-in agent based on the information you have provided in this form.

Immigration New Zealand may also share the information you have provided with other government agencies that are entitled to it by law, or with other agencies (as you have agreed in the declaration).

If you come to New Zealand, you will be able to ask to see the information we hold about you and have any of it corrected if you think it is necessary.

#### Other documents we may need

Sometimes we may ask for additional documents or information to consider with an application.

You may wish to send other documents or information so that we can consider it with this application. Send photocopies only (not original documents), as these documents will not be returned to you. If we need to see an original document, we will ask you to produce it later.

#### For more information

If you have questions about completing the form:

- see our website www.immigration.govt.nz
- phone our call centre on 0508 558 855 (within New Zealand)
- contact one of Immigration New Zealand's offices.

Immigration New Zealand has offices in Apia, Bangkok, Beijing, Dubai, Ho Chi Minh City, Hong Kong, Jakarta, London, Manila, Moscow, Mumbai, New Delhi, Nuku'alofa, Pretoria, Shanghai, Singapore, Suva, Sydney and Taipei.

In New Zealand offices are located in Auckland, Henderson, Manukau, Hamilton, Palmerston North, Wellington, Christchurch, Queenstown and Dunedin.

You can also contact your nearest New Zealand Embassy or High Commission.

Your application fee

# Section Q Paying your application fee

Please see our Fees Guide (INZ 1028) or our website www.immigration.govt.nz/fees for more information about current fees and payment methods.

Amount you are paying:
Currency
Application number [ (office use only)
Preferred methods of payment
We recommend that you use one of the following methods of payment for better security and faster processing:
☐ Bank cheque/bank draft Credit card* (choose one)
☐ Mastercard ☐ Visa
SWITCH card (UK only)
Name of cardholder
Card number
Expiry date DIDIMIMITY Y Y Y
Signature of cardholder
Date DIDIMIMINITY Y Y Y Y
Other methods of payment
EFTPOS. Note that this option is available only for applications lodged at one of our New Zealand offices.
Personal cheque. Note that we will hold your application for
10 working days to allow the cheque to be cleared.  Cash. Our New Zealand branches do not accept cash. Most of our
branches outside New Zealand do not accept cash. Wost of our
We do not accept money orders.

To be removed and securely destroyed after credit card transaction is processed

\*Your CVC/CVV number is required if you are paying by electronic credit card and your application is being lodged at Immigration New Zealand's Bangkok branch, London branch, or the MFAT post in The Hague.

If your application will be lodged in one of these branches, please provide your CVC/CVV number here.

1 1	Note: your CVC/CVV number is the three-digit number found
	on the signature strip on the back of your credit card.

Whon	filling in	this form	nloaco	nrint	cloarly	ucina	CADITAL	IETTER	2
vvnen	Tillina in	this form	. Diease	Drint	cieariv	usina	LAPITAL	IFILERS	ר

<u>newzealand</u>.govt.nz